

Eagles Green



01925 239 586 anwyl.co.uk/eagles

When it comes to new homes we think of everything.

There's so much to consider when you're looking for a new home. From the size to the location, the build quality to the price, making the right choice really matters.



At Anwyl Homes, we know what it's like.

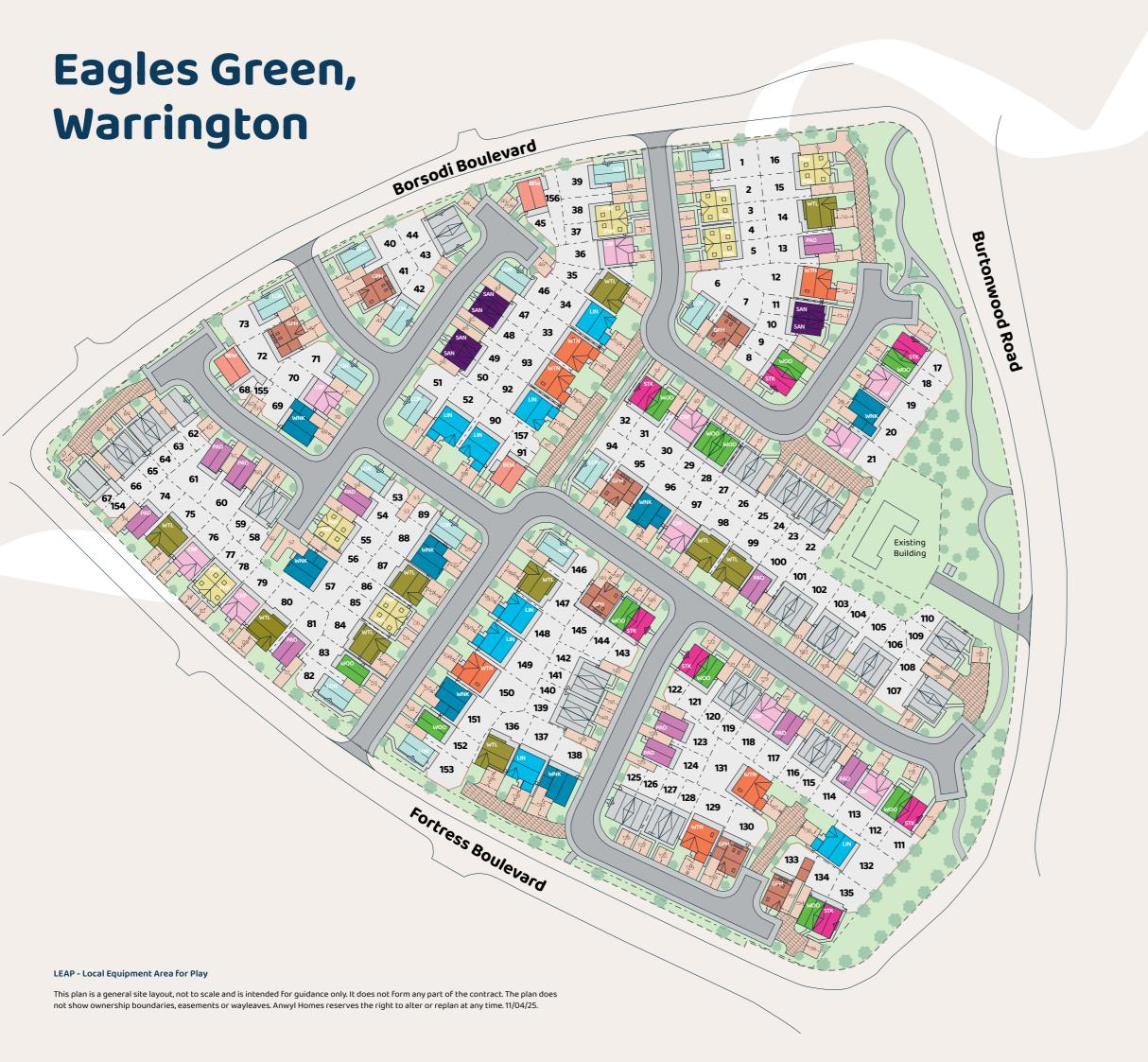
We should do. After all we've been building high quality new homes for decades, guiding our customers through the process and helping to unlock happy times ahead.

Whether you're looking for a cosy first property, a spacious family base or you want to downsize now the kids have moved on, there's an Anwyl home that's right for you.

By combining traditional styling and quality workmanship with the best of today's modern features - not to mention personal touches and friendly smiles every step of the way - your Anwyl experience begins the moment you get in touch. Because with every new home we build, you can be sure we're thinking of you.













Woolston



Bewsev



Padgate



Stockton













Lingley



Grappenhall



Walton







Room	Imperial	Metric
Living/Dining	11'1" x 15'1"	3.38m x 4.59m
Kitchen	8'0" x 6'3"	2.50m x 1.86m
Cloaks	2'10" x 5'5"	0.85m x 1.64m
Living/		
Kitchen/Dining	22'10" x 9'4"	6.96m x 2.85m
Cloaks	3'1" x 7'1"	0.93m x 2.15m

First Floor Plan



Room	Imperial	Metric
Bedroom	14'6" x 11'4"	4.42m x 3.45m
Bathroom	8'0" x 6'3"	2.45m x 1.91m
Bedroom	14'4" x 10'2"	4.36m x 3.09m
Study	8'3" x 9'4"	2.51m x 2.85m
Bathroom	7'4" x 6'3"	2.24m x 1.91m

The Bewsey

1 bed semi-detached

A traditionally styled semi-detached home with a modern interior and comfortable open-plan living space.







Anwyl Homes is a registered developer with the NHQB. The images on this literature are computer-generated. Specific plots may be 'handed' (mirrored), detached/semi-detached, elevation treatment/roof materials may vary, and any garages may be single or double. Room sizes are approximate, dimensions are taken from the longest room point and are for guidance only. Kitchen and bathroom layouts are indicative. These plans are correct at the time of creation but may be subject to change during construction. Please speak to your Homes Adviser for more details. The Bewsey 11/04/25.

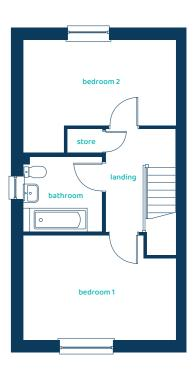






Room	Imperial	Metric
Living Room	14'10" x 12'4"	4.51m x 3.75m
Kitchen/Dining	11'8" x 12'2"	3.56m x 3.71m
Cloaks	7'10" x 3'11"	2.39m x 1.20m

First Floor Plan



Room	Imperial	Metric
Bedroom1	14'10" x 10'2"	4.51m x 3.09n
Bedroom 2	14'10" x 11'0"	4.51m x 3.35n
Bathroom	7'8" x 7'3"	2.33m x 2.21m

The Sankey

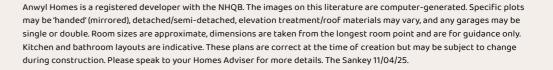
2 bed semi-detached

Two bedrooms and a stunning design, the Sankey is a home with a real sense of contemporary style.









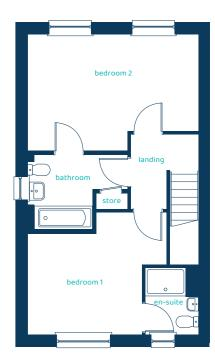






Room	Imperial	Metric
Living Room	13'6" x 12'7"	4.11m x 3.83m
Kitchen/Dining	16'8" x 10'0"	5.07m x 3.04m
Lootility	9'7" x 5'11"	2.91m x 1.80m

First Floor Plan



Room	Imperial	Metric
Bedroom1	13'6" x 12'0"	4.11m x 3.66m
Bedroom 2	16'8" x 11'3"	5.07m x 3.43m
Bathroom	9'8" x 7'3"	2.94m x 2.21m
En-suite	5'2" x 6'7"	1.59m x 2.01m

The Woolston

2 bed semi-detached / detached

A beautiful, practical two-bedroom home featuring well-designed spaces for easy living.







Anwyl Homes is a registered developer with the NHQB. The images on this literature are computer-generated. Specific plots may be 'handed' (mirrored), detached/semi-detached, elevation treatment/roof materials may vary, and any garages may be single or double. Room sizes are approximate, dimensions are taken from the longest room point and are for guidance only. Kitchen and bathroom layouts are indicative. These plans are correct at the time of creation but may be subject to change during construction. Please speak to your Homes Adviser for more details. The Woolston 11/04/25.







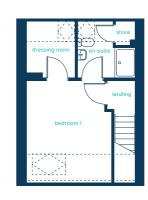
Room	Imperial	Metric
Living Room	14'5" x 12'2"	4.40m x 3.70m
Kitchen/Dining	8'2" x 16'8"	2.49m x 5.07m
Cloaks	6'3" x 4'9"	1.91m x 1.46m

First Floor Plan



Room	Imperial	Metric
Bedroom 2	14'5" x 9'11"	4.40m x 3.01m
sedroom 3	7′5″ × 11′4″	2.27m x 3.45m
Bathroom	7'5" x 7'3"	2.25m x 2.21m

Second Floor Plan



Room	Imperial	Metric
Bedroom 1	11'1" x 13'6"	3.38m x 4.12m
n-Suite	7'8" x 7'5"	2.33m x 2.27m
Dressing Room	6'4" x 7'5"	1.93m x 2.27m

The Penketh

3 bed semi-detached, 2.5 storey

A comfortable semi-detached home over two and half storeys with a top floor primary suite.



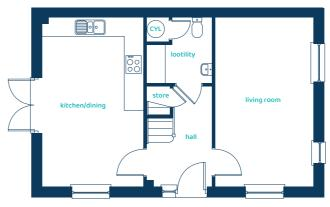




Anwyl Homes is a registered developer with the NHQB. The images on this literature are computer-generated. Specific plots may be 'handed' (mirrored), detached/semi-detached, elevation treatment/roof materials may vary, and any garages may be single or double. Room sizes are approximate, dimensions are taken from the longest room point and are for guidance only. Kitchen and bathroom layouts are indicative. These plans are correct at the time of creation but may be subject to change during construction. Please speak to your Homes Adviser for more details. The Penketh 11/04/25.







Room	Imperial	Metric
Living Room	18'2" x 10'6"	5.54m x 3.20m
Kitchen/Dining	18'2" x 10'10"	5.54m x 3.29m
Lootility	7'1" x 6'11"	2.16m x 2.12m

First Floor Plan



Room	Imperial	Metric
Bedroom 1	13'9" x 14'6"	4.19m x 4.42m
Bedroom 2	13'9" x 11'0"	4.19m x 3.35n
Bedroom 3	8'10" x 9'2"	2.69m x 2.79n
Bathroom	7'1" x 6'11"	2.15m x 2.10m
En-Suite	5'6" x 6'8"	166m x 2 02m

The Stockton

3 bed semi-detached

A spacious home with three bedrooms and plenty of space for family living.







Anwyl Homes is a registered developer with the NHQB. The images on this literature are computer-generated. Specific plots may be 'handed' (mirrored), detached/semi-detached, elevation treatment/roof materials may vary, and any garages may be single or double. Room sizes are approximate, dimensions are taken from the longest room point and are for guidance only. Kitchen and bathroom layouts are indicative. These plans are correct at the time of creation but may be subject to change during construction. Please speak to your Homes Adviser for more details. The Stockton 11/04/25.

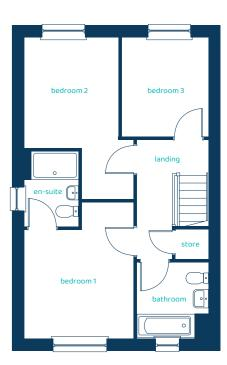






Room	Imperial	Metric
Living Room	13'6" x 12'7"	4.11m x 3.83m
Kitchen/Dining	16'8" x 10'0"	5.07m x 3.04m
Lootility	9'7" x 5'11"	2.91m x 1.80m

First Floor Plan



Room	Imperial	Metric
Bedroom1	10'7" x 13'3"	3.22m x 4.03n
Bedroom 2	10'7" x 15'9"	3.22m x 4.79n
Bedroom 3	8′5″ x 9′8″	2.56m x 2.93n
Bathroom	6′10″ × 7′4″	2.09m x 2.23n
En-Suite	5'2" x 7'4"	1.58m x 2.23n

The Padgate

3 bed detached

A stylish detached home featuring modern, open-plan spaces and three beautiful bedrooms.



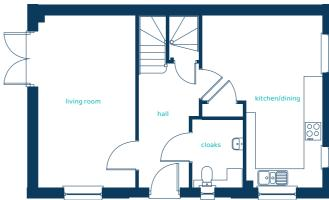




Anwyl Homes is a registered developer with the NHQB. The images on this literature are computer-generated. Specific plots may be 'handed' (mirrored), detached/semi-detached, elevation treatment/roof materials may vary, and any garages may be single or double. Room sizes are approximate, dimensions are taken from the longest room point and are for guidance only. Kitchen and bathroom layouts are indicative. These plans are correct at the time of creation but may be subject to change during construction. Please speak to your Homes Adviser for more details. The Padgate 11/04/25.

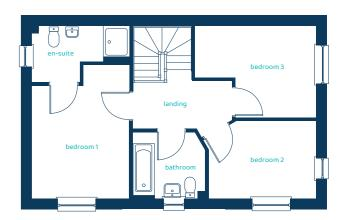






Room	Imperial	Metric
Living Room	18'6" x 10'5"	5.65m x 3.18m
Kitchen/Dining	18'6" x 12'11"	5.65m x 3.93m
Cloaks	7'3" x 5'5"	2.21m x 1.65m

First Floor Plan



Room	Imperial	Metric
Bedroom1	12'2" x 10'7"	3.72m x 3.22m
Bedroom 2	8'4" x 11'7"	2.54m x 3.54m
Bedroom 3	9′11″ x 13′1″	3.01m x 3.98m
Bathroom	7'2" x 7'10"	2.19m x 2.38m
En-Suite	6'0" x 10'7"	1.83m x 3.22m

The Longford

3 bed detached

The Longford is a sensational double-fronted home that is idyllic for downsizers and families.



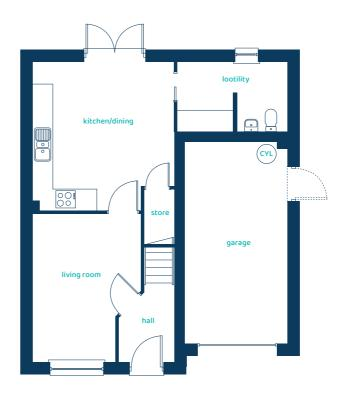




Anwyl Homes is a registered developer with the NHQB. The images on this literature are computer-generated. Specific plots may be 'handed' (mirrored), detached/semi-detached, elevation treatment/roof materials may vary, and any garages may be single or double. Room sizes are approximate, dimensions are taken from the longest room point and are for guidance only. Kitchen and bathroom layouts are indicative. These plans are correct at the time of creation but may be subject to change during construction. Please speak to your Homes Adviser for more details. The Longford 11/04/25.

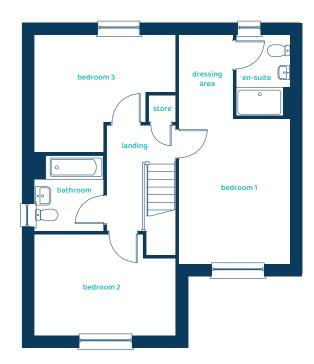






Room	Imperial	Metric
Living Room	10'5" x 14'5"	3.16m x 4.38m
Kitchen/Dining	13'8" x 14'4"	4.17m x 4.37m
Lootility	10'8" x 6'8"	3.26m x 2.03m
Garage	10'1" x 19'8"	3.08m x 6.00m

First Floor Plan



Room	Imperial	Metric
Bedroom1	10'9" x 14'1"	3.28m x 4.29n
Bedroom 2	13'8" x 9'10"	4.17m x 2.99m
Bedroom 3	13'8" x 11'5"	4.17m x 3.47m
Bathroom	6'7" x 7'3"	2.01m x 2.21m
En-Suite	5'2" x 7'10"	1.58m x 2.39n
Dressing Area	5'3" x 8'2"	1.61m x 2.49m

The Croft

3 bed detached

A luxurious three-bedroom detached home with three bathrooms and an integrated garage.







Anwyl Homes is a registered developer with the NHQB. The images on this literature are computer-generated. Specific plots may be 'handed' (mirrored), detached/semi-detached, elevation treatment/roof materials may vary, and any garages may be single or double. Room sizes are approximate, dimensions are taken from the longest room point and are for guidance only. Kitchen and bathroom layouts are indicative. These plans are correct at the time of creation but may be subject to change during construction. Please speak to your Homes Adviser for more details. The Croft 11/04/25.







Room	Imperial	Metric
Living Room	14'6" x 13'7"	4.41m x 4.14m
Kitchen/Dining	21'6" x 11'11"	6.55m x 3.63m
Lootility	12'3" x 6'2"	3.74m x 1.88m
Garage	10'9" x 23'3"	3.27m x 7.09m

First Floor Plan



Room	Imperial	Metric
Bedroom1	14'4" x 13'2"	4.35m x 4.02n
Bedroom 2	14'4" × 10'6"	4.35m x 3.19n
Bedroom 3	10'1" x 8'0"	3.07m x 2.44n
Bedroom 4	11'7" × 7'0"	3.53m x 2.13m
Bathroom	8'11" x 6'3"	2.72m x 1.91m
En-Suite	6'5" x 4'11"	1.51m x 1.95m

The Winwick

4 bed detached

A spacious and attractive four-bedroom detached home featuring en-suite facilities and a large garage.







Anwyl Homes is a registered developer with the NHQB. The images on this literature are computer-generated. Specific plots may be 'handed' (mirrored), detached/semi-detached, elevation treatment/roof materials may vary, and any garages may be single or double. Room sizes are approximate, dimensions are taken from the longest room point and are for guidance only. Kitchen and bathroom layouts are indicative. These plans are correct at the time of creation but may be subject to change during construction. Please speak to your Homes Adviser for more details. The Winwick 11/04/25.

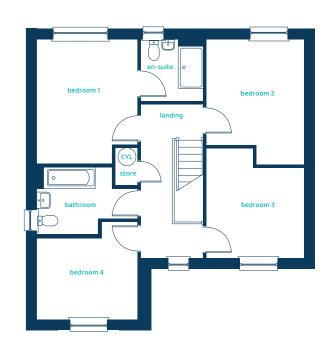






Room	Imperial	Metric
Living Room	11'1" x 15'1"	3.38m x 4.59m
Kitchen/Dining	18'0" x 17'0"	5.47m x 5.18m
Lootility	10'7" x 5'11"	3.22m x 1.80m
Garage	9'11" x 19'8"	3.01m x 6.00m

First Floor Plan



Room	Imperial	Metric
Bedroom1	10'10" x 13'5"	3.31m x 4.09m
Bedroom 2	10'7" x 13'7"	3.22m x 4.14m
Bedroom 3	10'7" x 11'10"	3.22m x 3.62m
Bedroom 4	10'10" x 10'7"	3.31m x 3.22m
Bathroom	10'10" x 7'3"	3.31m x 2.22m
En-Suite	6'10" x 6'8"	2.07m x 2.04m

The Whittle

4 bed detached

A large four-bedroom detached home with spacious kitchen/ dining space and an integrated garage.







Anwyl Homes is a registered developer with the NHQB. The images on this literature are computer-generated. Specific plots may be 'handed' (mirrored), detached/semi-detached, elevation treatment/roof materials may vary, and any garages may be single or double. Room sizes are approximate, dimensions are taken from the longest room point and are for guidance only. Kitchen and bathroom layouts are indicative. These plans are correct at the time of creation but may be subject to change during construction. Please speak to your Homes Adviser for more details. The Whittle 11/04/25.

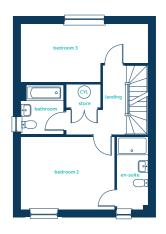






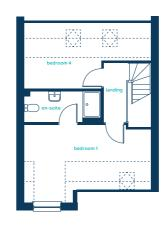
Room	Imperial	Metric
Living/Dining	18'11" x 16'10"	5.76m x 5.14m
Kitchen	7'11" x 14'4"	2.40m x 4.37m
Lootility	5′11" x 10′10"	1.80m x 3.31m
Garage	10'9" x 23'3"	3.27m x 7.08m

First Floor Plan



Room	Imperial	Metric
Bedroom 2	14'0" x 10'11"	4.72m x 3.32m
Bedroom 3	18'11" x 8'8"	5.76m x 2.65m
Bathroom	6'4" x 7'5"	1.92m x 2.26m
En-Suite	4'7" × 10'11"	1.40m x 3.32m

Second Floor Plan



Room	Imperial	Metric
Bedroom 1	18'9" x 10'10"	5.72m x 3.29m
Bedroom 4	18'9" x 10'0"	5.72m x 3.04m
En-Suite	11'4" x 4'8"	3.45m x 1.41m

The Grappenhall

4 bed detached, 3 storey

A luxurious four-bedroom, three-storey home with large openplan living areas and three bathrooms







Anwyl Homes is a registered developer with the NHQB. The images on this literature are computer-generated. Specific plots may be 'handed' (mirrored), detached/semi-detached, elevation treatment/roof materials may vary, and any garages may be single or double. Room sizes are approximate, dimensions are taken from the longest room point and are for guidance only. Kitchen and bathroom layouts are indicative. These plans are correct at the time of creation but may be subject to change during construction. Please speak to your Homes Adviser for more details. The Grappenhall 11/04/25.

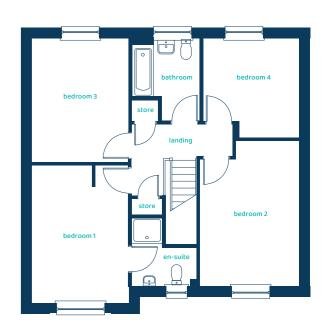






Room	Imperial	Metric
Living Room	10'5" x 16'9"	3.17m x 5.11m
Kitchen/		
Dining/Family	28'11" x 11'3"	8.80m x 3.43m
Lootility	13'6" x 6'5"	4.12m x 1.95m
Garage	10'1" x 19'8"	3.07m x 6.00m

First Floor Plan



Room	Imperial	Metric
Bedroom1	10'5" x 14'10"	3.17m x 4.52m
Bedroom 2	10'9" x 15'8"	3.28m x 4.77m
Bedroom 3	10'5" x 13'4"	3.17m x 4.07m
Bedroom 4	10'4" x 10'8"	3.15m x 3.26m
Bathroom	7'4" x 8'10"	2.24m x 2.69m
En-Suite	7'0" × 7'4"	2.12m x 2.23m

The Lingley

4 bed detached

Traditional styling combined with contemporary open-plan living make this a beautiful four-bedroom home.



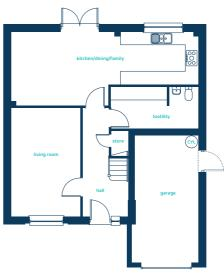




Anwyl Homes is a registered developer with the NHQB. The images on this literature are computer-generated. Specific plots may be 'handed' (mirrored), detached/semi-detached, elevation treatment/roof materials may vary, and any garages may be single or double. Room sizes are approximate, dimensions are taken from the longest room point and are for guidance only. Kitchen and bathroom layouts are indicative. These plans are correct at the time of creation but may be subject to change during construction. Please speak to your Homes Adviser for more details. The Lingley 11/04/25.

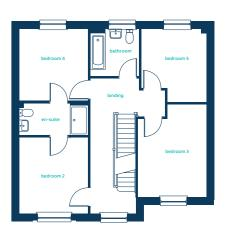






Room	Imperial	Metric
Living Room	10'7" x 16'8"	3.22m x 5.08m
Kitchen/ Dining/Family	28'11" x 11'4"	8.80m x 3.45m
Lootility	13'6" x 6'5"	4.11m x 1.95m
Garage	10'4" x 19'8"	3.16m x 6.00m

First Floor Plan



Room	Imperial	Metric
Bedroom 2	10'7" x 11'9"	3.22m x 3.57m
Bedroom 3	10'7" x 14'3"	3.23m x 4.34m
Bedroom 4	10'7" x 11'2"	3.22m x 3.39m
Bedroom 5	10'0" x 11'4"	3.06m x 3.46m
Bathroom	7'6" x 7'4"	2.27m x 2.23m
En-Suite	10'7" x 4'11"	3.22m x 1.50m

Second Floor Plan



Room	Imperial	Metric
Bedroom 1	22'0" x 23'4"	6.71m x 7.11m
Dressing Room	10'6" x 8'5"	3.19m x 2.57r
En-Suite	6'4" x 11'10"	1.92m x 3.62r

The Walton

5 bed detached, 3 storey

A luxurious, beautifully styled five-bedroom home with three storeys and a large primary suite on the top floor.



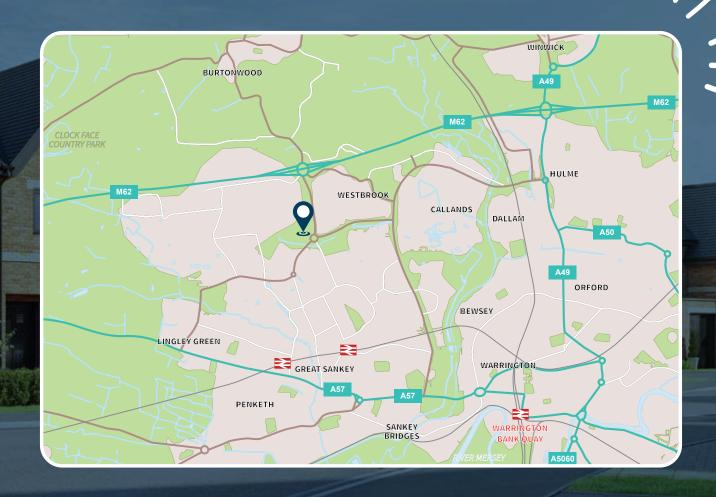




Anwyl Homes is a registered developer with the NHQB. The images on this literature are computer-generated. Specific plots may be 'handed' (mirrored), detached/semi-detached, elevation treatment/roof materials may vary, and any garages may be single or double. Room sizes are approximate, dimensions are taken from the longest room point and are for guidance only. Kitchen and bathroom layouts are indicative. These plans are correct at the time of creation but may be subject to change during construction. Please speak to your Homes Adviser for more details. The Walton 11/04/25.



How to find us





- 01925 239 586
- @ eaglesgreen@anwyl.co.uk
- /// smiles.maps.candle







Anwyl Construction Company Limited has taken all reasonable care in the preparation of the contents of this document and intends that the information is accurate at the time it is printed. However, such information can be subject to change and therefore we do not warrant its accuracy. Particulars are for illustration only and all images are indicative only. We operate a policy of continuous product development and individual features may vary from time to time. Consequently, these particulars should be treated as general guidance only and do not constitute a contract, part of a contract, or a warranty. You should take appropriate steps to verify any information upon which you wish to rely. To find out more about a development, we advise that you visit the site sales office during opening hours and speak to one of our Homes Advisers.